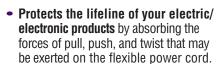


## Heyco® Original Strain Relief Bushings

Straight-Thru for Round Cables .625" (15,9 mm) to .750" (19,0 mm) Mounting Holes

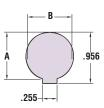
WILL FIT THESE CABLES				PANEL DIMENSIONS						PART NO.	PART DIM.		Mounting	
UL Type	AWG/ Conductors	Approximate Size		A Mounting Hole Dia.		B To Prevent Rotation		Finished Fit Panel Thickness*		Black		C BODY LENGTH		Hole Plug
		in.	mm.	in.	mm.	in.	mm.	in.	mm.			in.	mm.	PART NO.
SJ, SJT & SJ0	18/2	.300	7,6	.625	15,9	.550	14,0	.062	1,6	1217	SR 6N-4	.578	14,7	2497
Same as SI	R 6N-4 above	except					-	.125	3,2	1210	SR 6P-4	.578	14,7	2497
SJT	18/3	.300- .330	7,6- 8,4	.625	15,9	.550	14,0	.062	1,6	1197	SR 6N2-4	.578	14,7	2497
SJ, SJT & SJ0	16/2 18/3 14/2 16/3 18/4	.325 .330 .350 .355 .360	8,3 8,4 8,9 9,0 9,1	.625	15,9	.550	14,0	.062	1,6	1200	SR 6N3-4	.578	14,7	2497
Same as SR 6N3-4 above except								.125	3,2	1207	SR 6P3-4	.578	14,7	2497
S & ST	18/2	.390	9,9	.625	15,9	.550	14,0	.062	1,6	1202	SR 6N5-4	.578	14,7	2497 ‹
	18/3 16/2	.405	10,3											
Same as SR 6N5-4 above except								.125	3,2	1204	SR 6P5-4	.578	14,7	2497 <
SJ, SJT & SJO	18/2 16/2 18/3 16/3	.300 .325 .330 .355	7,6 8,3 8,4 9,0	.625 .656 .656 .687	15,9 16,7 16,7 17,4	.550	14,0	.156	4,0	1214	SR 6L-1	.678	17,2	consult Heyco
HPD	16/3	.355	9,0	.687	17,4									
SJT	18/4 14/3	.360 .370	9,1 9,4	.750	19,0	.660	16,8	.062	1,6	1244	SR 7N-2	.750	19,1	2503
S & ST	18/2	.390	9,9											
	18/3 16/2	.405 .405	10,3 10,3											
	16/3	.430	10,9	.750- .781	19,0- 19,8									
Samo ac S	SR 7N-2 abov	e excent						.125	3,2	1237	SR 7P-2	750	19,1	2503



- Securely anchors, insulates, and protects cables at panel entry points.
- Sizes SR 6-Series to SR 7-Series for mounting hole diameters from .625" (15,9 mm) to .781" (19,8 mm).
- Sizes for thin .062" (1,6 mm) panel available: SR 7N-2 See chart for details.
- See page 4-38 for corresponding
  Mounting Hole Plugs which can be
  used to fill blank/unused Mounting
  Holes and thus allow for a single panel
  design for multiple applications.
- Consult Heyco for other wire types and sizes.
- See pages 4-27 & 4-28 for SR assembly tools.
- See page 4-19 for Quick Specs.



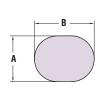
<sup>\*</sup>Maximum Panel Thickness. Part has additional clearance. Consult Heyco for your Custom Finished Fit Panel Thickness.



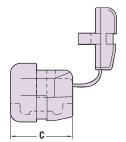
FOR SR-7KR-2 ONLY



STANDARD MOUNTING HOLES



**ELONGATED MOUNTING HOLE** 



Standard color black. Consult Heyco for white and other colors.